

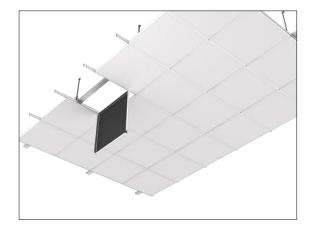


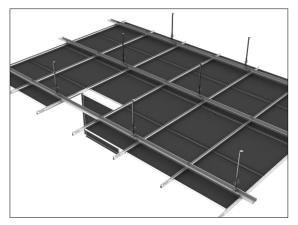
LMD-K 420

Clip-In/Swing-Down cassette ceiling

Due to a completely concealed substructure, the system LMD-K 420 has a closed ceiling surface. The uniform joint design structures the view of the ceiling. The maintenance-friendly system provides access to the ceiling void by means of cassettes that can be either removed or separately swung down and slid along the Clip-In profiles.

- · homogeneous ceiling surface due to concealed substructure
- maintenance option due to ceiling panels that can be individually operated and swung down
- · hygienic and easy to clean

















115





Ceiling elements

LMD-K 420 Type K3				
Clip-in/Swing-down wi	th L-turn-up and be	evel		
Length (L)	600 mm	625 mm	4	
Width (B)	600 mm	625 mm		
Height (H)	26 mm			
Grid dimension x (Rx)	600 mm	625 mm	0 11	В
Grid dimension y (Ry)	600 mm	625 mm		
Perforation	without perforatio 2,5-16, REGULA	n, BASICline Rg Rline Rv 1,8-20		
LMD-K 420 Type K4				
Clip-in with C-turn-up				
Length (L)	500 - 1,000 mm	1,001 - 1,800 mm	45	
Width (B)	300 - 1,000 mm	300 - 625 mm		
Height (H)	30 mm			
Grid dimension x (Rx)	500 - 1,000 mm	1,001 - 1,800 mm		L
Grid dimension y (Ry)	300 - 1,000 mm	300 - 625 mm		
Perforation	all BASICline and standard perforat			
LMD-K 420 Type K6				
Clip-in/Swing-Down wi	th C-turn-up			
Length (L)	500 - 1,800 mm			
Width (B)	300 - 625 mm			
Height (H)	30 mm			
Grid dimension x (Rx)	500 - 1,800 mm			L
Grid dimension y (Ry)	300 - 625 mm			
Perforation	all BASICline and REGULARline standard perforations possible			

2|5



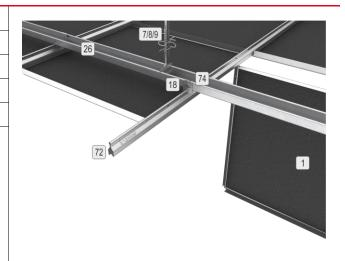


Technical data

Material	galvanised sheet steel
Weight	approx. 8 - 10 kg/m² (without fixtures/installations)
Serviceability	swing-down option or removable
Wall connection options	L-angle, shadow gap trim

Component list

1	ceiling panel
7/8/9	vernier suspension
18	self-tapping screw trapezoidal head
26	suspension channel 60
72	clip-in profile
74	connector for suspension channel 60 to clip-in profile



Acoustics

Room acoustics

Rated sound absorption coefficient	DIN EN ISO 11654	α_{w}	0.15 - 1.00
Sound absorber class	DIN EN ISO 11654		E - A
Noise Reduction Coefficient	ASTM C 423	NRC	0.15 - 0.95

Fire protection

Building material class

Building material class (COLOURline A1)	DIN EN 13501-1	A1
Building material class (COLOURline)	DIN EN 13501-1	A2 - s1, d0
Building material class	ASTM E 84	Class A

Durabiliy

3|5

Exposure class	DIN EN 13964	A





•					
S	10	tai	เทว	hı	lity
u	u o	Lai	ша		IILV

Product self-declaration	Self-declaration according to ISO 14021
Environmental product declaration	EPD according to EN 15804 / ISO 14025
Circular Economy	Cradle to Cradle Certified® Gold
French VOC Regulation	Emission class A+
Statics	
Seismic safety	qualification according to AC 156/Eurocode/SIA 261
Certifications	
	The ceiling system is a harmonised construction product acc. to regulation

TAIM e.V.

CE marking

Guildes			
Powder coatings	COLOURline - Powder coating COLOURline A1 - Powder coating non-combustible MOODline - Powder coating, deep matt GRAPHICline - Digital print		
Perforation	BASICline - Standard perforations REGULARline - Further perforations SPREADline - Scattered perforations		

Manufacturers).

Additional equipment

415

Acoustic inlays	Acustica - Acoustic fabric inlay Insula - Mineral wool inlay in acoustic foil Calma - Glass yarn inlay in textile cover
Luminaires	IS 450 - Integrated luminaire for office and general areas FR 625 - Integrated luminaire Q 600 - Integrated luminaire

(EU) No. 305/2011 (Construction Products Regulation) and EN 13964:

Ceilings" (TMMC) of TAIM e.V. (Association of Industrial Metal Ceiling

The ceiling system fulfils the requirements of the "Technical Manual Metal

Suspended ceilings - Requirements and test methods.






Application examples





© samba photography





© lemke Ruige M.A.

Project solutions

5|5

This product data sheet refers to the standard version of the product mentioned above. We would be happy to work with you to find the right solution for your project. Adapted to your building project, you will receive a perfectly matched system. Project-specific constructions and adaptations can be found in the offer documents.